
# Cotton : Employment and Value Chain Linkages

DGs Consultative Framework Mechanism on Cotton



Geneva

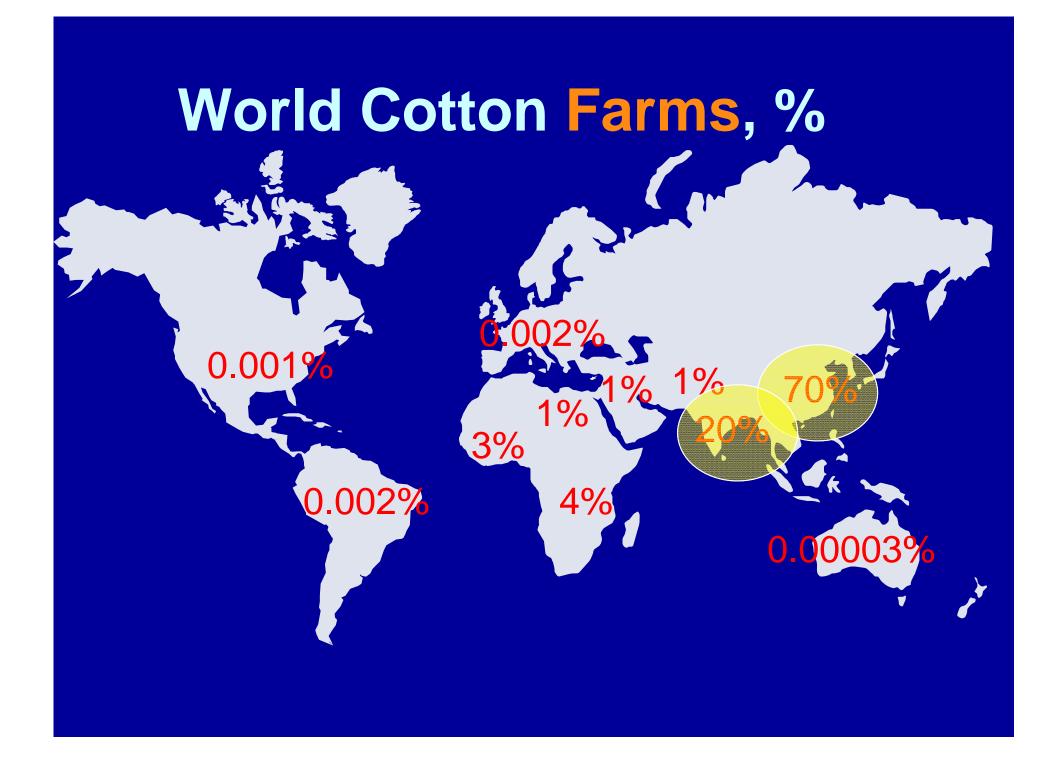
30 October 2013

Terry Townsend ICAC









**World Cotton Employment Definitions Matter:** Households vs Farms vs People **Current or Former** Family Labor vs Paid Employment **Occasional Labor vs Livelihood** 

250 Million "Involved" in cotton production and ginning each year.

## **World Cotton Employment**

Segment	Number	Employees
Gins	9,000	400,000
Prs./Whs.*	3,000	30,000
Merchants	10,000	30,000
Spinners	6,000	3,000,000
Weavers	3,000	700,000
Knitters	7,000	1,700,000
		6 000 000

# World Cotton Value Chain, 2012

	Increment	Cummulative	2
	\$/Lb.	\$/Lb.	
Farms	0.63	0.63	2%
Gins/Warehouse/Press	0.12	0.75	0%
Merchants/ins/freight/finance	0.13	0.88	0%
Spinners	1.16	2.04	3%
Fabric	2.49	4.54	7%
Dye & Finishing			
Cut & Sew			
Retailer's cost, woven shirt	3.22	7.76	9%
Consumer pays	28.10	35.86	78%





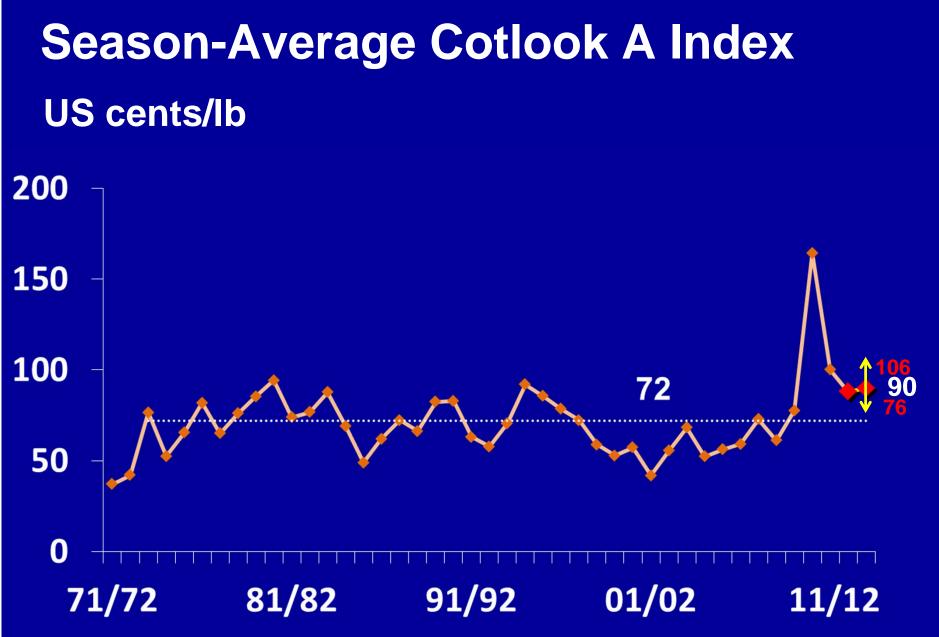




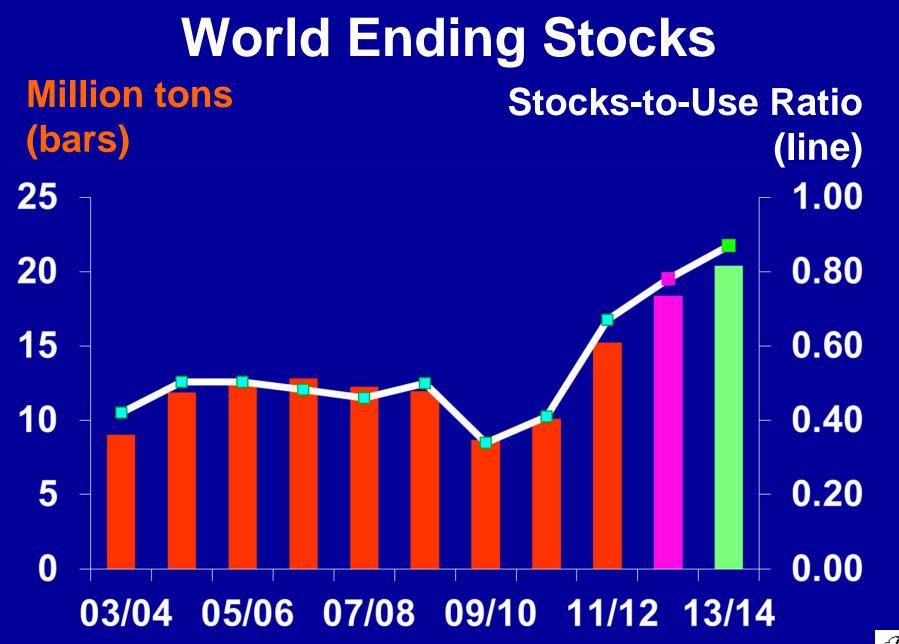
# ICAC 72<sup>nd</sup> Plenary Meeting Cartagena, Colombia:

Support the WTO, Doha Round Must be Completed, Cotton Integral to the DDA

73<sup>rd</sup> Meeting in Thessaloniki, Greece 2-7 November 2014



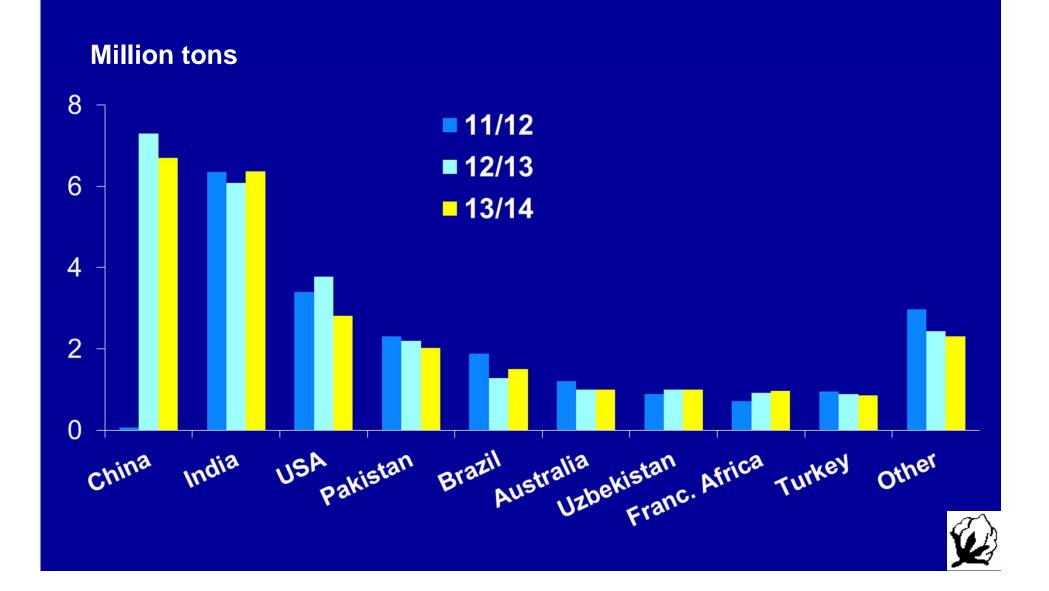






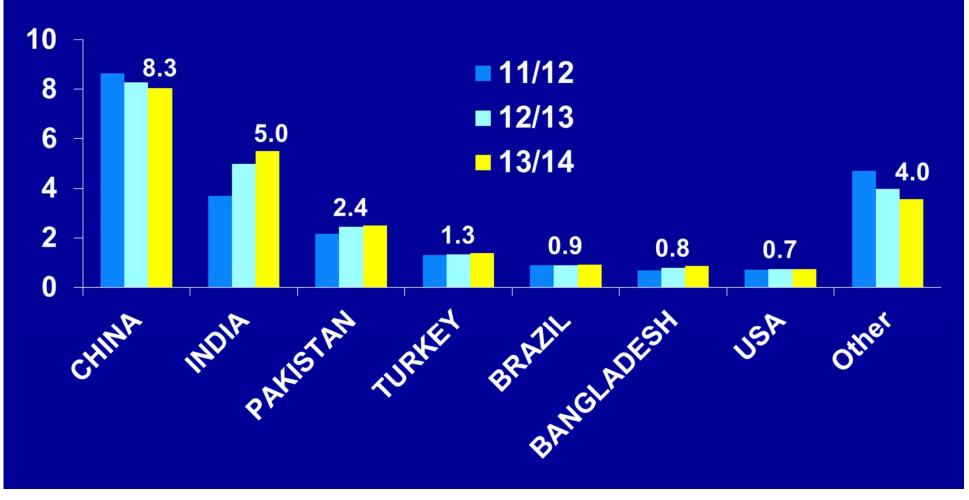
New leadership at ICAC: **Executive Directors** Whitaker, USA **Evans**, USA Santley, UK Shaw, USA **Townsend**, USA Sette, Brazil

#### **Cotton Production**

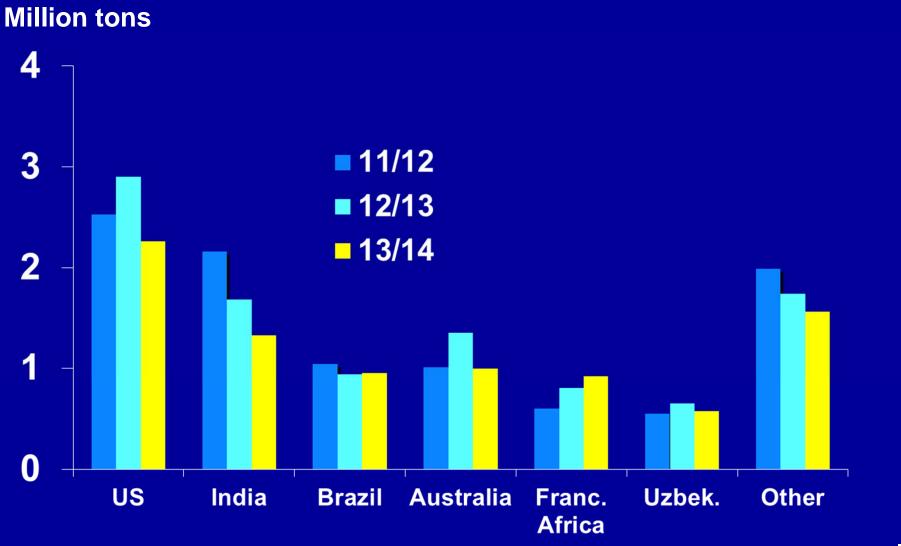


### **Cotton Mill Use**





## **Cotton Exports**





## **Cotton Imports**

