# **THIRD QUARTER 2019 MERCHANDISE TRADE**



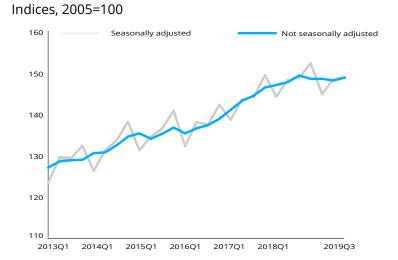
### MERCHANDISE TRADE VOLUME

**UPDATED ON 16 DECEMBER 2019** 

0.5%

World merchandise trade volumes increased **0.5%** in the third quarter of 2019 over the previous quarter, in seasonal adjusted terms.

1. Average of exports and imports. Source: WTO-UNCTAD



World exports increased by **0.4%**, with Asian exports contributing the most to this result (**+2.1%**). All the other regions grew below the world average. Imports increased by **0.6%**. Almost all regions grew above world average, with the exception of Asia **(0.1%)**. Europe recorded a strong rebound at **1.1%**.

Quarter-over-quarter growth, %, seasonally adjusted

	Exports				Imports			
	2018Q4	2019Q1	2019Q2	2019Q3	2018Q4	2019Q1	2019Q2	2019Q3
World	-0.4	-0.1	-0.3	0.4	-0.7	0.1	-0.3	0.6
North America	-0.5	1.0	0.7	0.1	1.1	-0.7	-0.4	0.6
South & Central America	1.0	-2.0	-3.4	-2.6	-3.0	0.4	-0.4	1.2
Europe	-0.6	0.9	-1.1	-0.4	0.2	1.3	-1.9	1.1
Asia	-0.3	-0.9	0.5	2.1	-2.8	-1.0	1.4	0.1
Other <sup>1</sup>	-0.3	-1.6	-0.5	0.1	1.2	1.3	1.3	1.5

Color Key

Source: WTO-UNCTAD

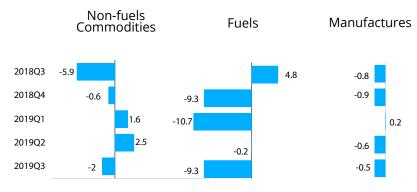
Data can be retrieved in WTO Data by selecting "Merchandise export volume indices, seasonally adjusted - quarterly and "Merchandise import volume indices, seasonally adjusted - quarterly

#### **MERCHANDISE TRADE PRICES & VALUES**

Prices were overall low in 2019Q3. After a slight recovery in the previous quarter, fuel prices drop by **9.3%** in 2019Q3. Non-fuel commodities decreased by 2%, wheras manufacture prices dipped by **0.5%**.

Data can be retrieved in  $\underline{\text{WTO Data}}$  by selecting "Export and Import prices of manufacturing goods - Monthly"

Quarter-over-quarter growth, %



Source: WTO

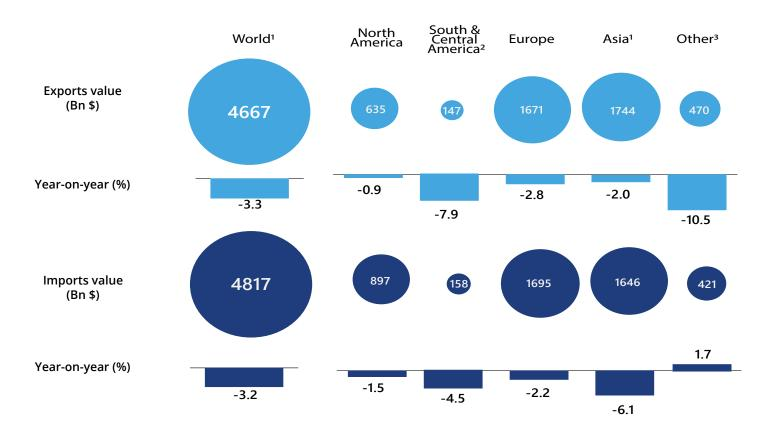
<sup>1.</sup> Includes the Caribbean

<sup>2.</sup> Comprise of Africa, Middle East and the Commonwealth of Independent States (CIS)

# **THIRD QUARTER 2019 MERCHANDISE TRADE**



In value terms, world exports and imports decreased at about **3.3%** and **3.2%** in year-on-year terms. All regions saw their exports declined during 2019Q3. Imports decreased for all regions except for "Other" which reported a combined rise of **1.7%**.



- 1. Includes significant re-exports or imports for re-exports.
- 2. Includes the Caribbean
- 3. Comprise of Africa, Middle East and the Commonwealth of Independent States (CIS) Source: WTO

Data can be retrieved in WTO Data by selecting "Total merchandise exports - quarterly" and "Total merchandise imports - quarterly"

### **NOTES**

Annualized short-term statistics may differ from the annual statistics disseminated through WTO's online databases, publications or press releases. Data for the latest period are provisional.

- 1. The publication is updated with the same frequency as the data release.
  - Q1 Around the 20th of June
  - Q2 Around the 20th of September
  - Q3 Around the 20th of December
  - Q4 end-March / early April, along with the release of annual data.
- 2. For more information on the methodology, please refer to the metadata.