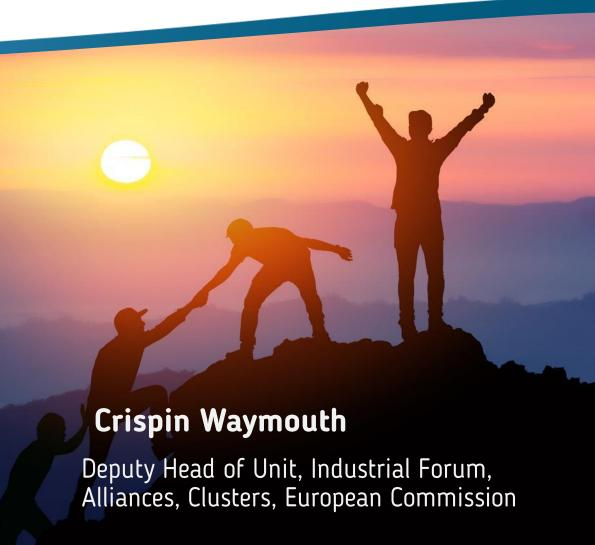




Enterprise Europe Network





The EEN in figures









EEN Composition











Professional associations



Other



EEN services

How we help SMEs



















Areas of expertise

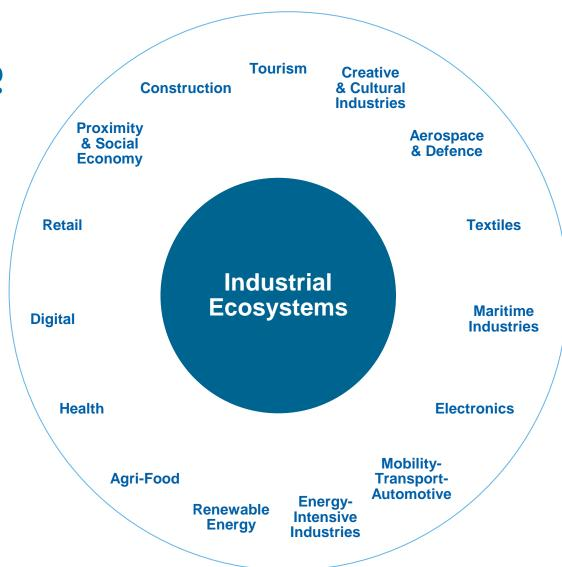
Sector Groups

- 15 SGs aligned with the industrial ecosystems
- Client-oriented activities
- Connecting with ecosystem stakeholders
- Providing policy feedback



Thematic Groups

- 10 TGs aligned with the Network activities & priorities
- Network-oriented / capacity building activities
- Connecting with thematic stakeholders
- Providing policy feedback





EEN impact

835

small companies get help to innovate and grow internationally every day 112

enterprises benefit from our experts' in-depth tailored advice every day **525**

companies receive specialised guidance and training sessions every day



companies sign partnership agreements every day

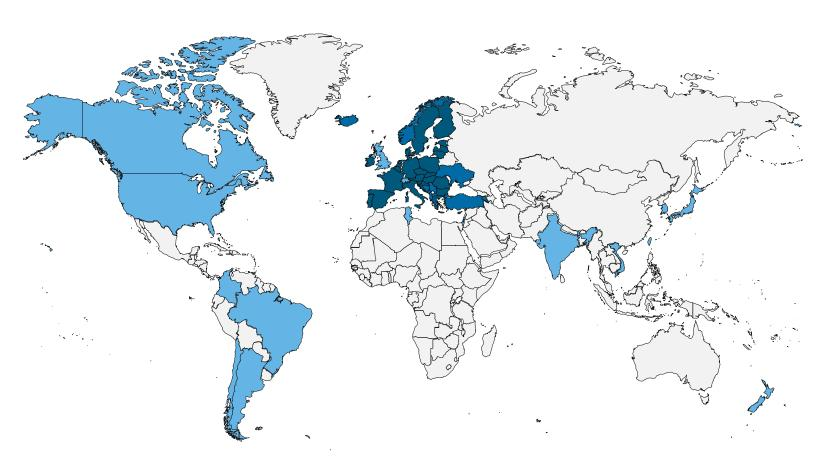


19.7%

average increase in revenues reported by clients on a yearly basis

average number of created jobs reported by clients on a yearly basis





EU-27

- Austria
- Belgium
- Bulgaria
- Croatia
- Cyprus
- Czechia
- Denmark
- Estonia
- Finland
- France
- Germany
- Greece
- Hungary
- Ireland
- !taly
- Latvia
- Lithuania
- Luxembourg
- Malta
- Netherlands
- Poland
- Portugal

- Romania
- Slovakia
- Slovenia
- Spain
- Sweden

International

- Albania
- Argentina
- Armenia
- Bosnia and Herzegovina
- Brazil
- Canada
- Chile
- Colombia
- Iceland
- India
- Israel
- Japan
- Korea
- Kosovo

- Moldova
- Montenegro
- New Zealand
- NorthMacedonia
- Norway
- Serbia
- Singapore
- Switzerland
- Taiwan
- Tunisia
- Türkiye
- Ukraine
- UnitedKingdom
- United States
- Vietnam

Disclaimer: Some countries' agreements might still be in process of being signed

#EENCanHelp

Thank you

Follow us @EEN_EU

